

Report 2629-R2 2022-12-06 6 pages, 4 appendices 5 measurement protocols

Akustikverkstan Lab AB Kinnegatan 23, 531 33 Lidköping, Sweden, +46 510 - 911 44 richard.karlsson@akustikverkstan.se Direct: +46 76 511 24 10

# SOUND ABSORPTION MEASUREMENTS FOR SCREENIT A30, DESK AND FLOOR SCREENS

The sound absorption for the products ScreenIT A30 in different sizes has been measured according to the reverberation room method (SS-EN ISO 354:2003. The sound absorption area has been evaluated according to ISO 20189:2018.

The results as  $N_{10}$ -values as defined by *Kammarkollegiet* for the objects measured for sound absorption area are presented in the table below.

Measurement protocol	Test object	<b>N</b> <sub>10</sub>
M1	ScreenIT A30 760 x 450 x 40 mm standing on the floor	33
M2	ScreenIT A30 800 x 650 x 40 mm standing on the floor	20
M3	ScreenIT A30 1600 x 450 x 40 mm standing on the floor	14
M4	ScreenIT A30 1200 x 1600 x 40 mm standing on the floor	5.3
M5	ScreenIT A30 1600 x 1600 x 40 mm standing on the floor	3.8

## 1 CLIENT

Götessons Industri AB

Contact: Stellan Bygård, stellan.b@gotessons.se, +46 321 68 77 61

#### 2 ASSIGNMENT

To measure the sound absorption for the product ScreenIT in different sizes according to SS-EN ISO 354:2003 and evaluate according to ISO 20189:2018. Akustikverkstan is accredited for these standards.

# 3 TEST OBJECTS

# 3.1 ScreenIT A30 - Desk screen

ScreenIT A30 consist of 30mm noise absorbing recycled polyester framed in wood and coated with a foam laminated fabric. The tested sizes are 760 x 450 mm, 800 x 650 mm and 1600 x 450 mm.

The absorber is intended to be mounted on a desk.





Figure 1: ScreenIT A30, size 760 x 450 mm



Figure 2: ScreenIT A30, size 800 x 650 mm



Figure 3: ScreenIT A30, size 1600 x 450 mm

# 3.2 ScreenIT A30 - Floor screen

ScreenIT A30 consist of 30mm noise absorbing recycled polyester framed in wood and coated with a foam laminated fabric. The tested sizes are  $1200 \times 1600 \text{ mm}$  and  $1600 \times 1600 \text{ mm}$ . The absorber is intended to be standing on the floor.



Figure 4: ScreenIT A30, size 1200 x 1600 mm



Figure 5: ScreenIT A30, size 1600 x 1600 mm

# 4 MEASUREMENT PROCEDURE

The absorption measurements were performed according to the standard SS-EN ISO 354:2003. The measurements were made with three speaker positions and four microphone positions. The results for sound absorption area were evaluated according to ISO 20189:2018. The test specimen area fulfils the requirements in SS-EN ISO 354:2003.

The measurements were performed by Richard Karlsson 2022-11-11 in Akustikverkstan's reverberation room in Skultorp, Skövde, Sweden. More information on the test facilities can be found in Appendix 2.

The equipment used is presented in Appendix 3.

## 5 RESULTS

Detailed measurement results are available in the measurement protocols belonging to this report, 2629-R2-M1 to M5. The results are only valid for the tested sample. The measurement accuracy is described in Appendix 4.

This report should always be used in its complete context, even though the measurement protocols may be used independently.

#### 6 COMMENTS AND INTERPRETATIONS

#### 6.1 *N*<sub>10</sub>-value

*Kammarkollegiet*, the Swedish authority dealing with public purchasing, has published advice regarding purchasing of sound absorbers. They define the value  $N_{10}$  according to the formula:

$$N_{10} = \frac{10}{A_{500}}$$

 $A_{500}$  is the sound absorption area at the 500 Hz octave band for the sound absorber. The  $N_{10}$  value is developed to be a single value metric for speech sound absorption and describes how many objects are needed to obtain  $10 \text{ m}^2$  of sound absorption area in the 500 Hz octave band. If the sound absorption is lower in any octave above 500 Hz, the lower value will be used instead.

## 7 DEVIATIONS FROM THE STANDARD

ISO 354 has a requirement that the temperature shall be at least 15°. The temperature was below 15° during the measurements. This deviation is not experienced to influence the results of fibrous sound absorbers.

Richard Karlsson

Reviewed by Carl Nyqvist, 2022-12-07



# **APPENDIX 1: MEASURED REVERBERATION TIMES**

f(Hz)	Empty	M1: ScreenIT A30 76 x 45 cm	M2: ScreenIT A30 80 x 65 cm	M3: ScreenIT A30 160 45 cm	M4: ScreenIT A30 120 x 160 cm	M5: ScreenIT A30 160 x 160 cm
50	8.99	8.14	7.89	7.49	6.79	6.24
63	8.99	8.14	8.00	7.66	7.40	7.08
80	7.87	6.85	6.76	6.46	6.66	6.21
100	6.58	5.82	5.66	5.65	5.84	5.55
125	6.85	6.03	5.81	5.57	5.68	5.03
160	5.38	4.51	4.32	4.01	4.15	3.66
200	5.35	4.20	3.91	3.75	3.99	3.48
250	5.34	4.21	3.97	3.73	3.79	3.32
315	5.47	4.21	3.95	3.94	3.66	3.22
400	5.29	4.18	3.73	3.85	3.45	3.06
500	4.87	3.77	3.35	3.34	3.08	2.72
630	4.49	3.54	3.08	3.15	2.87	2.50
800	4.91	3.60	3.19	3.16	2.95	2.60
1000	4.89	3.57	3.02	3.25	2.82	2.50
1250	4.27	3.27	2.76	2.95	2.58	2.32
1600	3.96	3.04	2.57	2.72	2.42	2.14
2000	3.54	2.72	2.36	2.49	2.24	2.00
2500	3.19	2.49	2.16	2.31	2.06	1.86
3150	2.72	2.18	1.92	1.99	1.85	1.69
4000	2.30	1.88	1.69	1.74	1.64	1.51
5000	1.88	1.56	1.42	1.46	1.40	1.27
				1		
Number of objects	0	6	6	4	2	2
Temperature (°C)	12.6	13.9	13.4	13.1	12.9	12.7
RH (%)	67	61	63	64	65	66

RH (%) 67 61 63 64 65 66



A-1(4) 2629-R2

## **APPENDIX 2: INFORMATION ABOUT THE REVERBERATION ROOM**

The reverberation room is rectangular, measuring Length x Width x Height =  $5.85 \times 4.65 \times 7.35$  m. The room volume is  $200 \text{ m}^3$  and the total area of the walls, ceiling and floor is  $209 \text{ m}^2$ . There are 22 diffusors (size  $0.775 \times 1.25$  m) randomly installed in the room. The reverberation time between 50 and 200 Hz is controlled with membrane absorbers on the walls.

The test specimen is put on the floor on the mounting area (10 m<sup>2</sup>, 2.6 x 3.85 m) according to figure B2.1. The mounting area consists of a concrete slab that can be lowered up to 700 mm below the floor.

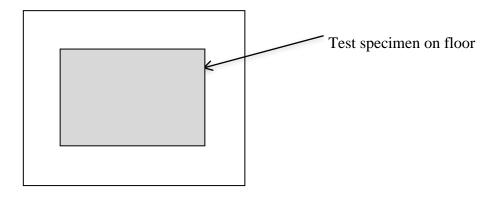


Figure A2.1: Plane drawing of the reverberation room with the positions of the test specimens.



A-2(4) 2629-R2

# **APPENDIX 3: MEASUREMENT EQUIPMENT**

Table A3.1 lists the equipment used during the measurements. The equipment fulfils class 1 according to SS-EN 61672-1, 60942 and 61260. Date for the latest calibration is available in the instrument journal of Akustikverkstan.

Instrument	Manufacture and type	Serial number	Internal designation
Measurement computer	HP Zbook		DA02
Front end	National Instruments NI 9234	1918620/190DB0B	AN05
Microphone	Roga MI-17	592	MI04
Microphone	Roga MI-17	593	MI05
Microphone	Roga MI-17	594	MI06
Microphone	Roga MI-17	595	MI07
Speaker	IMA Kub 1	8	HÖ7
Speaker	IMA Kub 1	9	HÖ8
Speaker	IMA Kub 1	10	HÖ9
Equalizer	Monacor MEQ-2152	-	Lab
Amplifier	Denon POA-2200	-	Lab

Table A3.1: Equipment used during the measurements.



A-3(4) 2629-R2

# **APPENDIX 4: MEASUREMENT UNCERTAINTY**

The uncertainties in the measured sound absorption coefficients have been estimated to the values in table A4.1. The uncertainty corresponds to one standard deviation. The uncertainties for sound absorption area are concluded from the same values multiplied with the test specimen area.

50 Hz	63 Hz	80 Hz	100 Hz	125 Hz	160 Hz	200 Hz
± 0.10	± 0.08	± 0.07	± 0.06	± 0.05	± 0.04	± 0.03
250 Hz	315 Hz	400 Hz	500 Hz	630 Hz	800 Hz	1 kHz
± 0.03	± 0.03	± 0.03	± 0.03	± 0.03	± 0.03	± 0.03
1.25 kHz	1.6 kHz	2 kHz	2.5 kHz	3.15 kHz	4 kHz	5 kHz
± 0.03	± 0.03	± 0.03	± 0.03	± 0.03	± 0.03	± 0.03

Table A4.1: Measurement uncertainty for each third octave.



A-4(4) 2629-R2

#### SceenIT A30 760 x 450

SOUND ABSORPTION AREA ACCORDING TO SS-EN ISO 354:2003 and ISO 20189:2018

Measurement of sound absorption area in a reverberation room



Air humidity:

PEDITE
Ackred. nr. 10445
Provning

Report number: 2629-R2-M1 Date 2022-12-08

(empty: 67 %)

Frequency	Sound at	Sound absorption	
f	area pe	-	
[Hz]	[m² Sa	abine]	
50	0.06		
63	0.06	0.07	
80	0.10		
100	0.11		
125	0.11	0.14	
160	0.19		
200	0.27		
250	0.27	0.28	
315	0.29		
400	0.27		
500	0.32	0.30	
630	0.32		
800	0.40		
1000	0.40	0.39	
1250	0.38		
1600	0.41		
2000	0.45	0.44	
2500	0.46		
3150	0.46		
4000	0.50	0.50	
5000	0.54		

$N_{1}$	\ =	33
. v 10	ı —	$^{\circ}$

Client: Götessons

Manufacturer: Götessons

Product identification: ScreenIT A30

Description of test specimen: Desk screen made of recycled polyester.

Each unit is 76 x 45 x 4 cm.

The measurement has been carried out with the units standing

on the floor.

Reverberation room volume: 200 m<sup>3</sup>

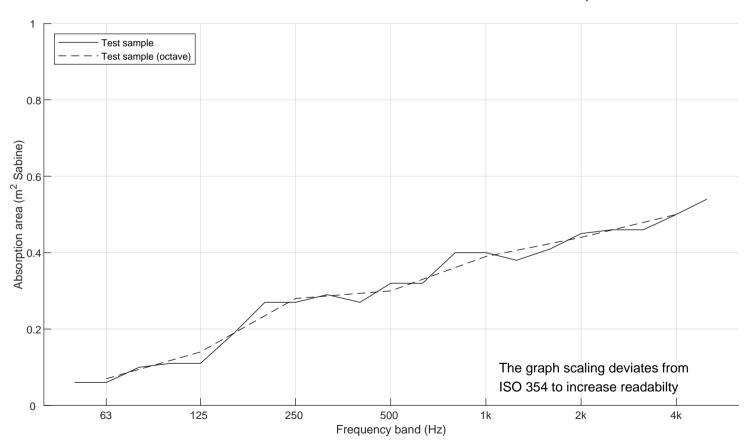
Temperature: 13.9 °C (empty: 12.6 °C)

Air pressure: 101.4 kPa (empty:101.4 kPa)

Number of objects: 6

Measurement date: 2022-11-11

Measured by: Richard Karlsson





#### ScreenIT A30 800 x 650

SOUND ABSORPTION AREA ACCORDING TO SS-EN ISO 354:2003 and ISO 20189:2018

Manufacturer:

Measurement of sound absorption area in a reverberation room



Ackred. nr. 10445
Provning

2629-R2-M2 Date 2022-12-01

Report number:

Frequency	Sound absorption area per object	
[Hz]	[m² Sa	abine]
50	0.08	
63	0.07	0.09
80	0.11	
100	0.13	
125	0.14	0.17
160	0.25	
200	0.37	
250	0.35	0.37
315	0.38	
400	0.43	
500	0.50	0.49
630	0.55	
800	0.59	
1000	0.69	0.66
1250	0.69	
1600	0.74	
2000	0.76	0.77
2500	0.80	
3150	0.82	
4000	0.84	0.85
5000	0.90	

<b>A</b> T		20
V 10	=	20

Client: Götessons

Product identification: ScreenIT A30

Description of test specimen: Desk screen made of recycled polyester.

Götessons

Each unit is 80 x 65 x 4 cm.

The measurement has been carried out with the units standing

on the floor.

Reverberation room volume: 200 m<sup>3</sup>

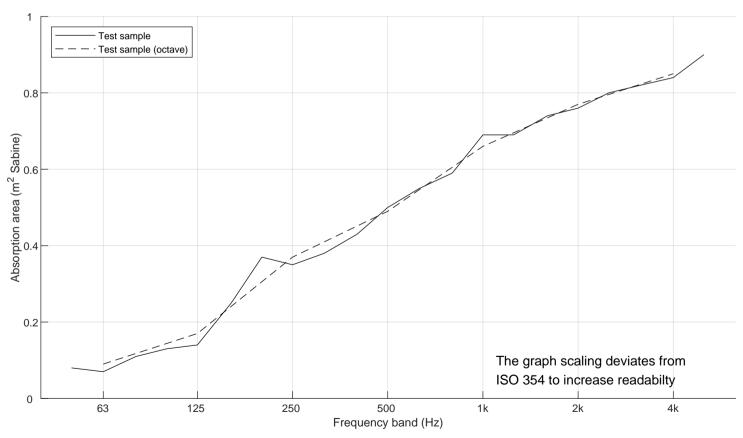
Temperature: 13.4 °C (empty: 12.6 °C)
Air humidity: 63 % (empty: 67 %)

Air pressure: 101.4 kPa (empty:101.4 kPa)

Number of objects: 6

Measurement date: 2022-11-11

Measured by: Richard Karlsson





#### ScreenIT A30 1600 x 450

SOUND ABSORPTION AREA ACCORDING TO SS-EN ISO 354:2003 and ISO 20189:2018

Measurement of sound absorption area in a reverberation room



Air humidity:

Report number:

2629-R2-M3 2022-12-07

(empty: 67%)

Frequency Sound absorption area per object [Hz] [m<sup>2</sup> Sabine] 50 0.18 63 0.16 0.19 0.23 80 100 0.20 0.27 0.33 125 160 0.52 200 0.65 250 0.66 0.63 0.58 315 400 0.57 500 0.76 0.70 0.77 630 800 0.92 1000 0.84 0.87 1250 0.85 1600 0.94 2000 0.96 0.95 2500 0.96

1.07

1.11

1.22

1.1

$N_1$	Λ:	= ′	1 4	1

3150

4000

5000

Client:	Götessons
Manufacturer:	Götessons

Product identification: ScreenIT A30

Description of test specimen: Desk screen made of recycled polyester.

Each unit is 160 x 45 x 4 cm.

The measurement has been carried out wit the units standing

on the floor.

Reverberation room volume: 200 m<sup>3</sup>

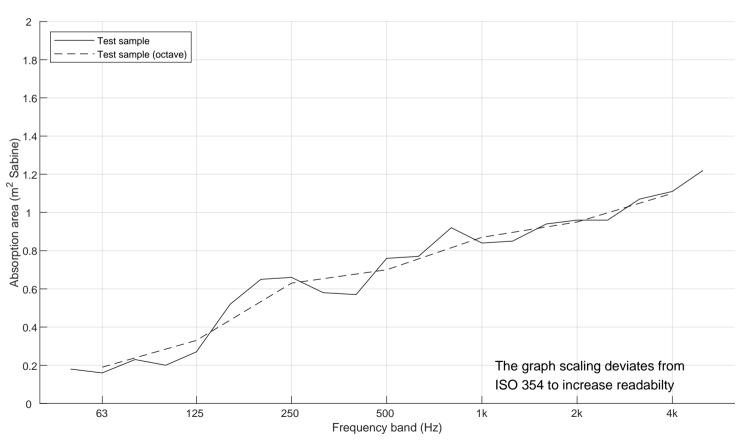
(empty: 12.6 °C) Temperature: 13.1 °C

Air pressure: 101.4 kPa (empty:101.4 kPa)

Number of objects:

Measurement date: 2022-11-11

Measured by: Richard Karlsson





#### ScreenIT A30 1200 x 1600

SOUND ABSORPTION AREA ACCORDING TO SS-EN ISO 354:2003 and ISO 20189:2018

Measurement of sound absorption area in a reverberation room



Air humidity:

Report number: 2629-R2-M4 Ackred, nr. 10445

2022-12-07

(empty: 67%)

Frequency Sound absorption area per object [Hz] [m<sup>2</sup> Sabine] 50 0.58 63 0.39 0.45 0.38 80 100 0.31 0.49 0.57 125 160 0.90 200 1.03 250 1.25 1.3 315 1.48 400 1.63 500 1.95 1.9 630 2.05 800 2.21 1000 2.44 2.4 1250 2.50 2.62 1600 2.67 2.7 2000 2500 2.79 3150 2.80 2.83 4000 2.9 5000 2.94

$N_1$	0	=	5.3	
-------	---	---	-----	--

Client: Götessons Manufacturer: Götessons

Product identification: ScreenIT A30

Floor screen made of recycled polyester. Description of test specimen:

Each unit is 120 x 160 x 4 cm.

The measurement has been carried out with the units standing

on the floor.

Reverberation room volume: 200 m<sup>3</sup>

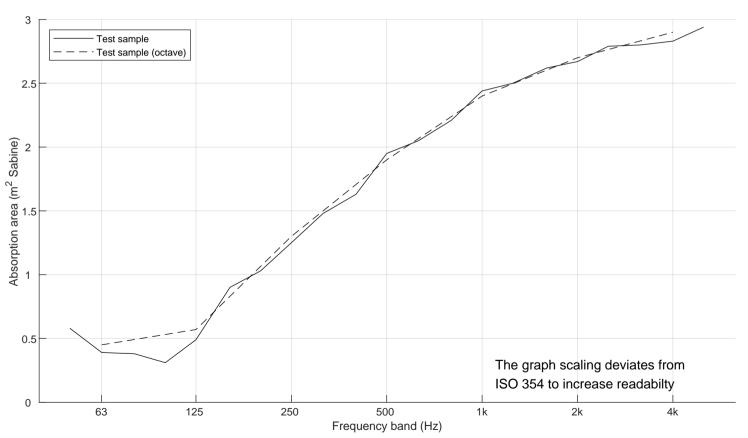
(empty: 12.6 °C) Temperature: 12.9°C

Air pressure: 101.4 kPa (empty:101.4 kPa)

Number of objects: 2

2022-11-11 Measurement date:

Measured by: Richard Karlsson





#### ScreenIT 1600 x 1600

SOUND ABSORPTION AREA ACCORDING TO SS-EN ISO 354:2003 and ISO 20189:2018

Client:

Manufacturer:

Product identification:

Description of test specimen:

Götessons

Götessons

ScreenIT A30

on the floor.

Floor screen made of recycled polyester.

The measurement has been carried out with the units standing

Each unit is 160 x 160 x 4 cm.

Measurement of sound absorption area in a reverberation room



Report number:

2629-R2-M5 2022-12-08

Ackred, nr. 10445

Reverberation room volume: 200 m<sup>3</sup>

(empty: 12.6 °C) Temperature: 12.7°C

Air humidity: (empty: 67%)

Air pressure: 101.4 kPa (empty:101.4 kPa)

Number of objects: 2

Measurement date: 2022-11-11

Measured by: Richard Karlsson

Frequency f [Hz]	Sound absorption area per object [m² Sabine]	
50	0.80	
63	0.49	0.61
80	0.55	
100	0.46	
125	0.86	0.92
160	1.43	
200	1.64	
250	1.86	1.9
315	2.09	
400	2.24	
500	2.66	2.6
630	2.89	
800	2.96	
1000	3.20	3.1
1250	3.20	
1600	3.50	
2000	3.53	3.6
2500	3.65	
3150	3.63	
4000	3.71	3.8
5000	4.13	



